

Contents

Introduction

Benchmarks


Responding to COVID-19 in Businesses

Requirements for Operations

- Indoor Gyms and Fitness Centers
- Bars and Nightclubs Providing Dine-In Services
- Bars and Nightclubs Not Operating as a Restaurant
- Indoor Theaters
- Water Parks and Tubing Operators

Supplemental Materials

- How to Wear a Mask
- How to Wash Your Hands
- Symptoms of COVID-19
- Sample Visitor Screening Protocol
- COVID-19 Risk Gradient
- Attestation for Resuming Operations
- Flowchart of Attestation Process



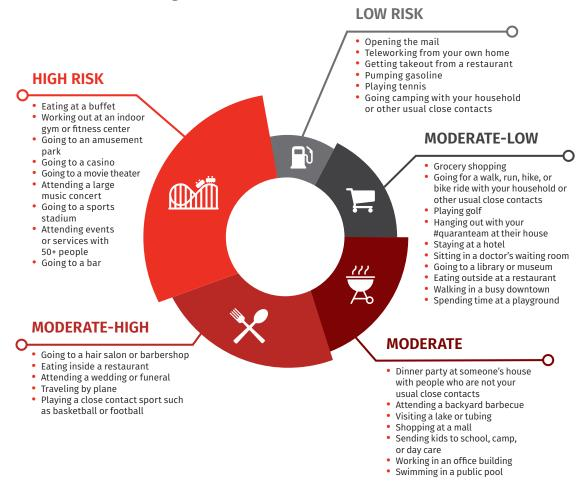
Introduction

On June 27, Governor Ducey issued Executive Order 2020-43 "Pausing of Arizona's Reopening." This paused the reopening of several specific industries with operations that are considered by public health to have a high-risk of spreading COVID-19, specifically indoor gyms and fitness centers, bars and nightclubs, waterparks and tubing, and movie theaters. It also limited indoor and outdoor gatherings to no more than 50 people. Since this pause, Arizona has seen a decline in its percent positivity, an increase in hospital capacity, and an improvement in other indicators. On July 23, that order was extended, with a review every two weeks.

Safe operation of businesses is an important strategy to reduce COVID-19 transmission in Arizona. While many businesses provide significant benefits including economic opportunities for staff, social connections for staff and patrons, and physical fitness options for the community in the case of gyms, the risk of COVID-19 transmission may outweigh these benefits if the virus is widespread. Thus, the level of COVID-19 spread in the community is an important factor in determining when, and to what extent, it is safe to resume certain business operations.

COVID-19 Risk Index

Know Your Risk During COVID-19



Benchmarks

There are two key components to resuming business operations. First is the quality of the establishment's implementation of COVID-19 mitigation strategies. This plan outlines mitigation strategies tailored for specific types of business operations. Business must attest to their implementation of these strategies prior to operating. The second is the level of spread occurring in the community. The Centers for Disease Control and Prevention (CDC) defines community spread as follows:

Minimal Community Spread: Evidence of isolated cases or limited community transmission, case investigations underway; no evidence of exposure in large communal setting.

Moderate Community Spread: Sustained transmission with high likelihood or confirmed exposure within communal settings and potential for rapid increase in cases.

Substantial Community Spread: Large scale, controlled community transmission, including communal settings (e.g., schools, workplaces).

ADHS further defines community spread levels with the thresholds outlined below. These thresholds are consistent with the national standards set by the Coronavirus Task Force.

Benchmarks	Minimal	Moderate	Substantial
Cases	<10 cases/100,000	10-100 cases/100,000	>100 cases/100,000
Percent Positivity	<5%	5-10%	≥10%
Covid Like Illness	<5%	5-10%	>10%

Applying the Benchmarks to Business Operations

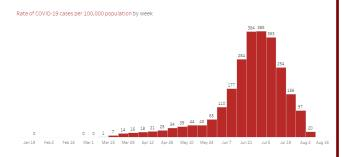
The benchmark categories correspond with phased reopening strategies for various business types. All three benchmarks must be met for 14 days with a 12-day reporting lag period to move from a higher transmission category to a lower one.

Establishment Type	Minimal	Moderate	Substantial
Indoor Gyms and Fitness Centers	50% occupancy with ADHS mitigation requirements until < 3% positivity.	25% occupancy with ADHS mitigation requirements	Closed
Indoor Theaters, Water Parks and Tubing	50% occupancy with ADHS mitigation requirements until < 3% positivity.	50% occupancy with ADHS mitigation requirements	Closed
Bars and Nightclubs Providing Dine-In Services	50% occupancy, only if converted to restaurant service per ADHS mitigation requirements until < 3% positivity. Once < 3% positivity, 50% occupancy operating as a bar with ADHS mitigation requirements.	50% occupancy, only if converted to restaurant service per ADHS mitigation requirements Encourage outdoor dining	Closed
Bars and Nightclubs Not Operating as a Restaurant	Closed until < 3% positivity. Once 3% positivity, operate at 50% occupancy with ADHS mitigation requirements.	Closed	Closed

Understanding the Benchmarks

Cases

Benchmark: Two weeks below 100 cases per 100,000



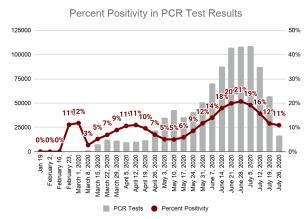
Data Source: ADHS MEDSIS Confirmed

and Probable Cases

Available by: County

Percent Positivity

Benchmark: Two weeks with percent positivity below 10%

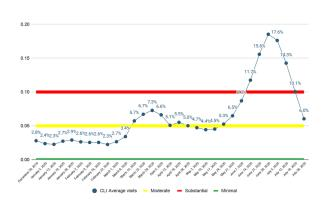


Data Source: ADHS Electronic Laboratory Data

Available by: County

COVID-like Illness

Benchmark: Two weeks with hospital visits due to COVID-like illness below 10%



Data Source: BioSense Syndromic

Surveillance Platform

Available by: BioSense Region

Northern: Apache, Coconino, Navajo,

Yavapai Counties

Central: Gila, Maricopa, Pinal

Counties

Southeastern: Cochise, Graham, Greenlee, Pima, Santa Cruz Counties

Western: La Paz, Mohave, Yuma

Counties

Data Dashboard

ADHS provides a data dashboard showing performance on each of the benchmarks. This dashboard is updated weekly on Thursdays to provide real-time information for decision making by business operators.

This image provides examples using the August and September dashboard updates with the data time period. Dashboard updates will continue beyond the dates in the table.

Dashboard Update	Date Time Period
August 6, 2020	07/12 - 07/18 07/19 - 07/25
August 13, 2020	07/19 - 07/25 07/26 - 08/01
August 20, 2020	07/26 - 08/01 08/02 - 08/08
August 27, 2020	08/02 - 08/08 08/09 - 08/15
September 3, 2020	08/09 - 08/15 08/16 - 08/22
September 10, 2020	08/16 - 08/22 08/23 - 08/29
September 17, 2020	08/23 - 08/29 08/30 - 09/05
Sept 24, 2020	08/30 - 09/05 09/06 - 09/12

July 2020

Sun	Mon	Tue	Wed	Thu	Fri	Sat
			1	2	3	4
5	6	7	8	9	10	11
12	13	14	15	16	17	18
19	20	21	22	23	24	25
26	27	28	29	30	31	

August 2020

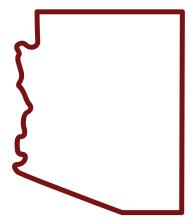
Sun	Mon	Tue	Wed	Thu	Fri	Sat
						1
2	3	4	5	6	7	8
9	10	11	12	13	14	15
16	17	18	19	20	21	22
23	24	25	26	27	28	29
30	31					

September 2020

Sun	Mon	Tue	Wed	Thu	Fri	Sat
		1	2	3	4	5
6	7	8	9	10	11	12
13	14	15	16	17	18	19
20	21	22	23	24	25	26
27	28	29	30			

The dashboard should be used to determine the level of community spread of COVID-19 in Arizona.

Users may select a county to filter the data. The dashboard includes easy to read, color coded indicators.



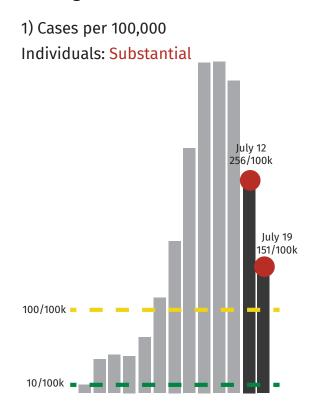
What is this dashboard?

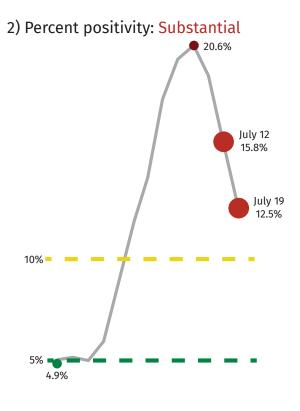
ADHS Business Operations Dashboard
This dashboard is used to determine the level
of community spread of COVID-19 in Arizona to
provide information about business operations
and allowed occupancy.

Time Frame

This dashboard does not look at the past two weeks due to potential lags in data.

Showing Data for All Counties





Benchmark Definitions

All three metrics must be met for two consecutive weeks

Minimal Transmission

<10 cases per 100k, <5% positivity, <5% COVID-like illness

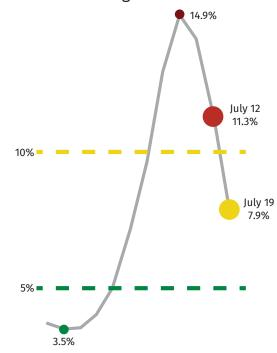
Moderate Transmission

10-99 cases per 100k, 5-10% positivity, 5-10% COVID-like illness

Substantial Transmission

>=100 cases per 100k, >=10% positivity, >=10% COVID-like illness

3) Hospital visits for COVID-like illnesses in the region: Substantial



Responding to COVID-19 in Businesses

The importance of staying home when sick cannot be emphasized enough. Businesses should encourage all patrons and staff to monitor for symptoms. Symptoms include:

- Fever (greater than or equal to 100.4° F or 38° C)
- Subjective chills
- Cough
- · Shortness of breath or difficulty breathing

- Sore throat
- Congestion or runny nose
- Nausea or vomiting
- Diarrhea

- Fatigue
- Muscle or body aches
- Headache
- New loss of taste or smell

Any person experiencing symptoms should remain home. Businesses should implement symptom screening or temperature checks for employees prior to the start of their shift.

What to do When Someone On-Site has COVID-19 Symptoms

Business should set a low threshold for sending patrons or staff members home if illness is suspected. Any of the symptoms listed above that are not related to an already diagnosed condition or illness could be COVID-19. The patron or staff member should not physically present to the business until clearance from <u>isolation criteria</u> have been met or an alternative diagnosis is made. It is important to note that release from isolation DOES NOT require a provider's note and DOES NOT require repeat testing or a negative test.

As with other infectious diseases, if a patron or staff member develops any symptoms while on-site, they should be immediately removed from any group setting and vacate the establishment. Call 9-1-1 if the individual is exhibiting any serious symptoms, including difficulty getting enough air, change in alertness or responsiveness, bluish lips or face.

All household members of someone confirmed or suspected to have COVID-19 should quarantine at home for 14 days.

Requirements for Operations

In order to continue to prevent and control the continued spread of COVID-19, which still poses a serious threat to public health and welfare, ADHS prescribed emergency measures to establish the process for phased reopening under conditions most likely to protect public health and welfare.

The following pages provide the requirements specific business types must follow when they reopen. Businesses are required to submit an <u>attestation form</u> to ADHS in order to resume operations and must adhere to the occupancy limits as directed by the benchmarks based on minimal, moderate, or substantial spread.

Requirements for Indoor Gyms and Fitness Centers

ADHS Requirements for Indoor Gyms and Fitness Centers

Indoor Gyms and Fitness Centers

Community Spread Level	Occupancy	Hand Hygiene & Respiratory Etiquette	Enhanced Cleaning	Proper Ventilation	Symptom Screening	Physical Distancing (6 feet)	Masks	Communal Spaces Closed
Minimal	50% until < 3% positivity.	x	х	х	х	х	х	x
Moderate	25%	x	х	х	х	х	х	x
Substantial	Closed	N/A	N/A	N/A	N/A	N/A	N/A	N/A

Requirements for Bars and Nightclubs Providing Dine-In Services

ADHS Requirements for Bars and Nightclubs Providing Dine-In Services

Bars and Nightclubs Providing Dine-In Services

Community Spread Level	Occupancy	Hand Hygiene & Respiratory Etiquette	Enhanced Cleaning	Proper Ventilation	Prohibit open seating	Symptom Screening	Physical Distancing (6 feet)	Masks	Communal Spaces Closed
Minimal	50% occupancy, only if converted to restaurant service until < 3% positivity. Once < 3% positivity, 50% occupancy operating as a bar.	x	X	x	x	x	x	x	X
Moderate	50% only if converted to restaurant service.	х	х	х	х	x	х	х	х
Substantial	Closed	N/A	N/A	N/A	N/A	N/A	N/A	N/A	N/A

Requirements for Bars and Nightclubs Not Operating as a Restaurant

ADHS Requirements for Bars and Nightclubs Not Operating as a Restaurant

Bars and Nightclubs Not Operating as a Restaurant

Community Spread Level	Occupancy	Hand Hygiene & Respiratory Etiquette	Enhanced Cleaning	Proper Ventilation	Prohibit open seating	Symptom Screening for Staff	Physical Distancing (6 feet)	Cloth Face Coverings	Cohorting	Communal Spaces Closed
Minimal	Closed until < 3% positivity. Once < 3% positivity, 50% occupancy.	x	х	х	x	х	х	х	x	x
Moderate	Closed	N/A	N/A	N/A	N/A	N/A	N/A	N/A	N/A	N/A
Substantial	Closed	N/A	N/A	N/A	N/A	N/A	N/A	N/A	N/A	N/A

Requirements for Indoor Theaters

ADHS Requirements for Indoor Theaters

Indoor Theaters

Community Spread Level	Occupancy	Hand Hygiene & Respiratory Etiquette	Enhanced Cleaning	Proper Ventilation	Symptom Screening for Staff	Physical Distancing (6 feet)	Masks	Concession Area Policies	Child Care Policies
Minimal	50% until < 3% positivity	х	х	х	х	х	х	х	х
Moderate	50%	х	х	х	x	x	х	х	х
Substantial	Closed	N/A	N/A	N/A	N/A	N/A	N/A	N/A	N/A

Requirements for Water Parks and Tubing Operators

ADHS Requirements for Water Parks and Tubing Operators

Water Parks and Tubing Operators

Community Spread Level	Occupancy	Hand Hygiene & Respiratory Etiquette	Enhanced Cleaning	Proper Ventilation (buildings and buses)	Symptom Screening for staff	Physical Distancing (6 feet)	Masks	Communal Spaces Restricted	Towel Policies	Transportation Policies
Minimal	50% until < 3% positivity	x	x	x	x	x	x	x	x	x
Moderate	50%	x	x	x	x	x	x	x	x	x
Substantial	Closed	N/A	N/A	N/A	N/A	N/A	N/A	N/A	N/A	N/A

Supplemental Materials

How to Wear a Mask
How to Wash Your Hands
Symptoms of COVID-19
Sample Visitor Screening Protocol
COVID-19 Risk Gradient
Attestation for Resuming Operations
Flowchart of Attestation Process

How to Wear a Mask

Who should wear a mask?

Everyone over the age of 2 should wear a mask in public. It is one of the best tools you have to protect yourself, your family, and others from COVID-19.



DO'S



REMOVING AND STORING A MASK



Wash or sanitize your hands before and after touching your mask.



Don't let the mask sit under your nose. If it gapes open, it's not doing its job.



Wear the mask snugly but comfortably over vour nose and mouth. If it hurts your ears, try one that ties behind your head instead of looping over your ears.



Don't touch your mask when wearing



Keep it on over your mouth and nose when speaking with others or when on the phone.



Don't adjust your mask too much, and refrain from pulling on or touching the

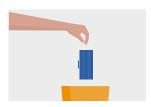


Wear the mask in public until you need to eat or drink, then make sure to keep it clean and uncontaminated.





1. Make sure you are more than 6 feet from others and then remove the mask by touching the ear loops or ties only.



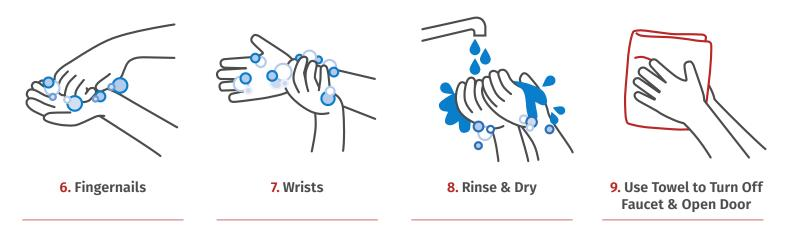
2. Place your mask in a clean paper bag, container, or on a designated surface.



3. Wash your mask after each day's use and store it in a clean bag or container.

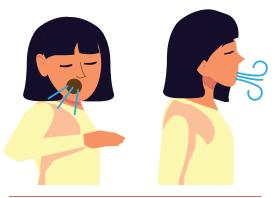
How Nurses and Doctors Wash Their Hands

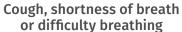


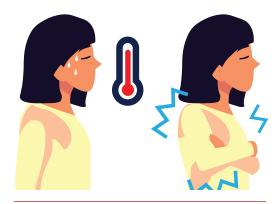


Symptoms of Coronavirus (COVID-19)

Know the symptoms of COVID-19, which can include the following:







Fever or chills



Muscle or body aches



Vomiting or diarrhea

New loss of taste or smell

Symptoms can range from mild to severe illness, and appear 2-14 days after you are exposed to the virus that causes COVID-19.

Seek medical care immediately if someone has emergency warning signs of COVID-19.

- Trouble breathing
- Persistent pain or pressure in the chest
- or stay awake

 Bluish lips or face

• Inability to wake

New confusion

This list is not all possible symptoms. Please call your healthcare provider for any other symptoms that are severe or concerning to you.



Guidance On Screening Of Visitors for COVID-19

Who To Screen?

Anyone who is coming into the facility including:

- Staff
- Essential outside contractors
- Visitors (restricted to compassionate care only)

What To Do?

Post signage that everyone entering the building is to be screened. Limit movement in the facility to those areas that are necessary for the purpose of the visit. Log all visitors. Designate a staff member who will screen for:

- Symptoms consistent with COVID-19, including:
 - Fever (>100.4 F)
 - Cough (note: a cough is defined as new onset of cough within the previous 14 days)
 - Shortness of Breath
- Contact with a COVID-19 patient within the previous 14 days

Anyone who has symptoms consistent with COVID-19 or contact with a known COVID-19 patient in the previous 14 days should not be permitted into the facility.

All Visitors Should Be Educated On:

- Hand hygiene (have visitors demonstrate hand hygiene entry);
- Limit touching of surfaces;
- Limiting movement to area of business only;
- Limit physical contact, and clean hands before/after (hand sanitizer or washing hands);
- Contact the facility if they become ill with COVID within 14 days after visit.

What Facilities Can Do To Help?

While physical distancing is encouraged, social interactions are still encouraged, including virtual interactions.

Think about designating a room close to the entrance for essential visits. This room would be disinfected after each meeting.

What Can Families And Loved Ones Do?

While physical distancing is promoted, phone calls and electronic visits are encouraged. Think about if your loved one may be able to stay with family during this time period.

Guidance On Screening Of Visitors for COVID-19

Example screening:	
Name of Visitor:	Date of visit:
Who they are Visiting:	
Access to this facility is limited to staff and visitors that d possible COVID-19.	o not have signs and symptoms of
Check all that apply below:	
 You do <u>not</u> have a cough (note: a cough is defined previous 14 days) You do <u>not</u> have a fever over 100.4° F. Temperatur You are <u>not</u> experiencing any shortness of breath You have <u>not</u> had contact with someone with suspenting the past 14 days. 	e on entry: cted or confirmed COVID-19 within
□ You do <u>not</u> have a household member with fever or	
Help us practice good infection prevention to keep safe. During your visit you agree to:	residents, visitors and starr
 Stay in designated area for the duration of y Practice good hand hygiene Limit touching of surfaces to only what is ne Limit physical contact and practice good hyg Reach out to a staff member if you have any Contact us at if you a within 14 days after your visit. 	cessary iene before/after questions or concerns

COVID-19 RISK INDEX

Know Your Risk During COVID-19

Always wear a mask when in public

For more information, visit: azhealth.gov/COVID19



Risk level	Activity On a scale of 1 to 10, how risky is
1	Opening the mail
1	Teleworking from your own home
2	Getting takeout from a restaurant
2	Pumping gasoline
2	Playing tennis
2	Going camping with your household or other usual close contacts
3	Grocery shopping
3	Going for a walk, run, hike, or bike ride with your household or other usual close contacts
3	Playing golf
4	Hanging out with your #quaranteam at their house
4	Staying at a hotel
4	Sitting in a doctor's waiting room
4	Going to a library or museum
4	Eating outside at a restaurant
4	Walking in a busy downtown
4	Spending time at a playground
5	Dinner party at someone's house with people who are not your usual close contacts
5	Attending a backyard barbecue
5	Visiting a lake or tubing
5	Shopping at a mall
6	Sending kids to school, camp, or day care
6	Working in an office building
6	Swimming in a public pool
7	Going to a hair salon or barbershop
7	Eating inside a restaurant
7	Attending a wedding or funeral
7	Traveling by plane
7	Playing a close contact sport such as basketball or football
8	Eating at a buffet
8	Working out at an indoor gym or fitness center
8	Going to an amusement park
8	Going to a casino
8	Going to a movie theater
9	Attending a large music concert
9	Going to a sports stadium
9	Attending events or services with 50+ people
9	Going to a bar

MODERATE-LOW

MODERATE-HIGH

HIGH RISK

Attestation for Resuming Operations



Official Reopening Attestation for Indoor Gyms and Fitness Clubs/Centers, Indoor Theaters, Waters Parks and Tubing Operators, and Bars

Executive Order ("E.O.") 2020-43
Pausing of Arizona's Reopening, Slowing the Spread of COVID-19

On June 29, 2020 Governor Ducey issued E.O. 2020-43, Pausing Arizona's Reopening, Slowing the Spread of COVID-19. Pursuant to E.O. 2020-43, beginning on Monday, June 29, at 8:00 P.M., all indoor gyms and fitness clubs or centers, indoor movie theaters, waters parks and tubing operators, and bars in the State of Arizona, were required to pause operations.

On July 23, 2020 Governor Ducey issued E.O. 2020-52, Continuation of Executive Order 2020-43, Slowing the Spread of COVID-19. Pursuant to E.O. 2020-52, the pause in operations for indoor gyms and fitness clubs or centers, indoor movie theaters, waters parks and tubing operators, and bars was ordered to remain in place and continue to be reviewed for repeal or revision every two weeks.

On August 4, 2020, the Honorable Timothy J. Thomason, in Maricopa County Superior Court Case No. CV2020-093916, ruled that indoor gyms and fitness clubs or centers must be provided an opportunity to apply for reopening ("Ruling"). Governor Ducey and the Arizona Department of Health Services ("ADHS") have determined that the process ordered in the Ruling also should be applied to the paused operations of indoor theaters, waters parks and tubing operators, and bars.

On August 10, 2020 ADHS issued Emergency Measure 2020-02, Slowing the Spread of COVID-19: Phased Reopening. Emergency Measure 2020-02 establishes and describes the process whereby any business subject to the paused operations requirements of E.O. 2020-43 may reopen or, if not authorized by its terms to automatically reopen, to apply to ADHS for express approval to reopen.

This form is intended to allow businesses operating as indoor gyms and fitness clubs or centers, indoor theaters, waters parks and tubing operators, and bars to attest they are in compliance with COVID-19 guidance related to business operations. This completed form will be published on ADHS' website, and a copy shall be posted in an easily visible public place on the business premises.

ADHS or a local governmental jurisdiction shall have authority to take immediate action against any business that operates without submitting this attestation to ADHS or posting it in an easily visible public place on the entity's premises or operates in violation of applicable ADHS Guidelines.

To review up-to-date information regarding ADHS' emergency response to COVID-19 and information for businesses, please visit www.azhealth.gov/covid19.

Attestation Process Businesses Closed by E02020-43

Step One: Complete Attestation

Businesses affected by EO2020-43 will go to the ADHS website to complete the attestation form which includes the following:

- Develop, establish and implement written policies based on guidance from the CDC, Department of Labor, Occupational Safety and Health Administration (OSHA) and ADHS, which includes strictly adhering to the ADHS Requirements specific to your establishment to limit and mitigate the spread of COVID-19
- Promote healthy hygiene practices
- Monitor for sickness
- Ensure physical distancing
- Allow for and encourage virtual visits and teleworking when feasible
- Provide plans to limit the capacity of the facility as directed by ADHS
- Limit the congregation of groups in the facility

